

الهيئــة الاتحاديـــة للتنافسية والإحصاء FEDERAL COMPETITIVENESS AND STATISTICS AUTHORITY





Key statistics and data for global competitiveness and sustainable development in the United Arab Emirates

_____ Published by _____



الهيئــة الاتحاديـــة للتنافسية والإحصاء FEDERAL COMPETITIVENESS AND STATISTICS AUTHORITY





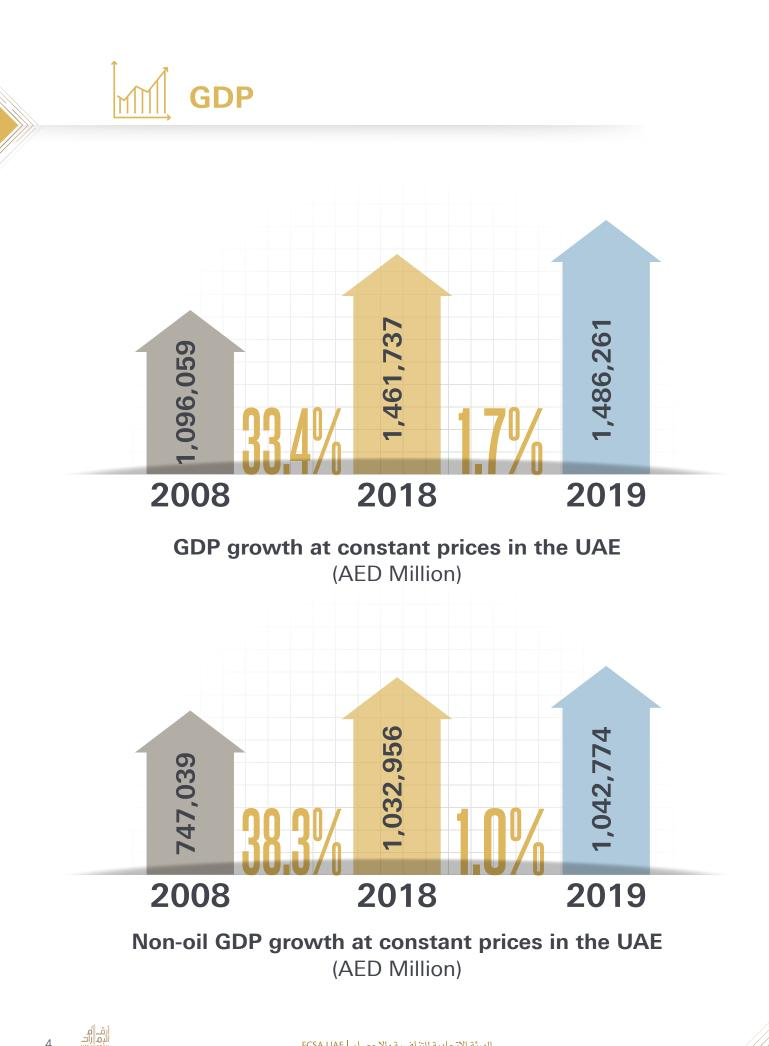
ن<mark>بم رات</mark> JAE Numbé

ECONOMY

- GDP
- Foreign Trade
- Prices
- Travel and Tourism
- Information Communication
 - and Technology

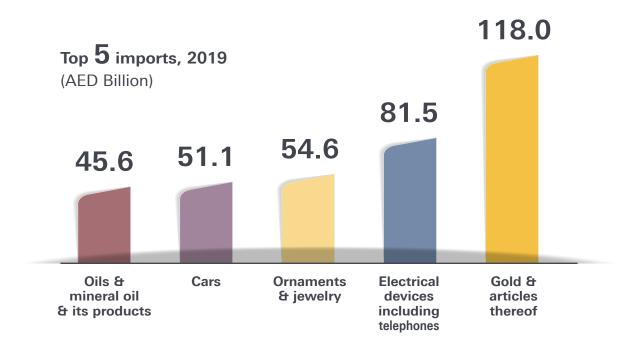


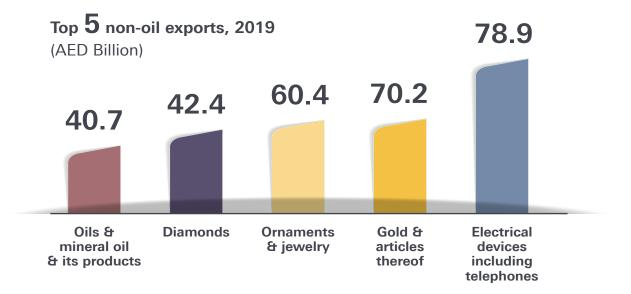
رقـــ و لېم را





The UAE imported **118.0** AED Billion of gold & article thereof, where it exported **78.9** AED Billion of electrical equipment including telephone devices in **2019**



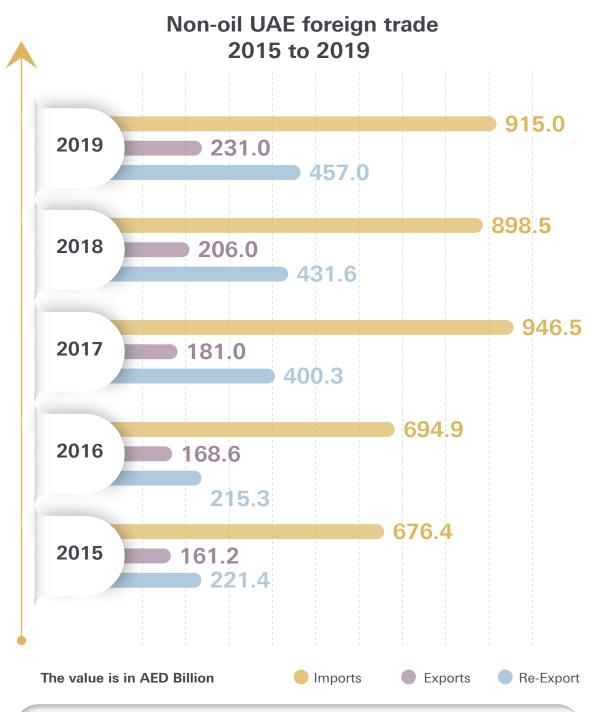




Issue 2

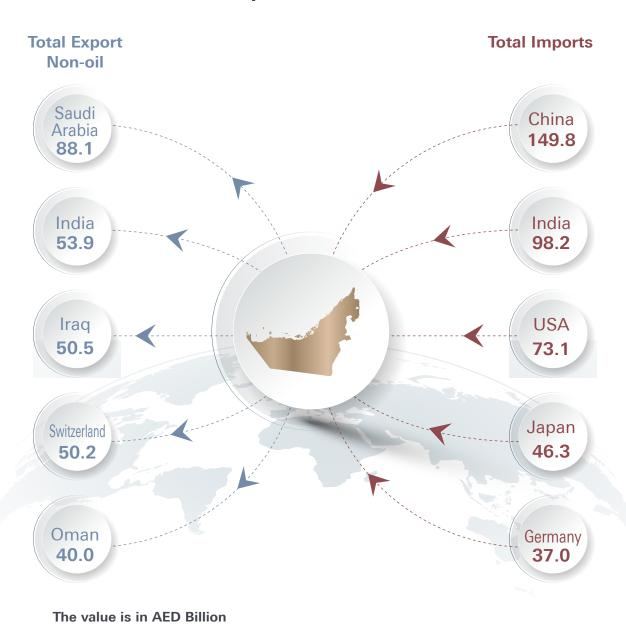
5





Data for the year 2017-2019 according to the general system (includes free zones and warehouses)






UAE Non-oil Foreign Trade 2019 Top 5 Countries

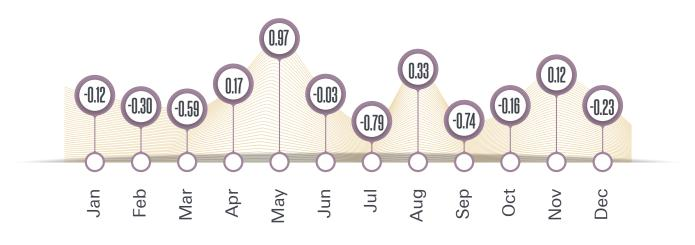
Note:Total non-oil exports includes exports and re-exports

أرقـــ ف الإم راد





Monthly inflation rates in consumer prices for 2019







Annual inflation rates in consumer prices Major spending groups 2019

Weight		 Inflation Rate
	ntertainment nd Culture	16.07%
0.3% T	obacco	1.97 %
	lousehold quipment	— 1.47%
	estaurants and lotels	1.38%
7.7% E	ducation	1.04%
5.4%	elecommunications	0.21%
1.4% — 🛞 н	lealth Services	-0.08%
	ood and Non Ilcoholic Beverages	-1.39%
	Various Goods and Services	-1.93%
	extiles, Clothing nd Shoes	-2.54%
14.6% T	ransportation	-4.02%
34.1% B	lousing, Water lectricity and Gas	-5.20%

* Includes goods (jewelry, perfumes, etc.), and services (insurance, etc.)



Issue 2

9





The percentage increase in the number of hotel guests during the period 2017 to 2019





Aircraft movement through the country's airports during 2019





' 4% Contribution of Information Communication and Technology to UAE GDP, 2019 **Key ICT Indicators** 2019 The percentage of individuals, who own a mobile phone The percentage of males, who own a mobile phone The percentage of females, who own a mobile phone The percentage of males, who use the internet The percentage of females, who use the internet

نېم را



Economy



Competitiveness Yearbook 2019

Entrepreneurship



Competitiveness Report 2019

Inflation



Competitiveness Yearbook 2019

Opportunities and Threats



The World Competitiveness Yearbook 2019

Resilience of the Economy





ើរាំ Tourism



Travel and Tourism Competitiveness Report 2019

Presence of Major Car Rental Companies



Travel and Tourism Competitiveness Report 2019

Sustainability of Travel and Tourism Industry Development



Travel and Tourism Competitiveness Report 2019

Quality of Tourism Infrastructure



Travel and Tourism Competitiveness Report 2019 Effectiveness of Marketing to Attract Tourists

Communication and Technology





Strade





Competitiveness Yearbook 2019

Overall Productivity (PPP)



The World Competitiveness Yearbook 2019

Labor Productivity (PPP)



The World Competitiveness Yearbook 2019

GDP (PPP) per Capita



Competitiveness Yearbook 2019

Trade to GDP Ratio



Venture Capital



Venture Capital Availability



Finance



Debt Dynamics



The Legatum Prosperity Index 2019

Efficiency of Government Spending



Cost of Capital



Competitiveness Yearbook 2019

Pension Funding





Population and Demography

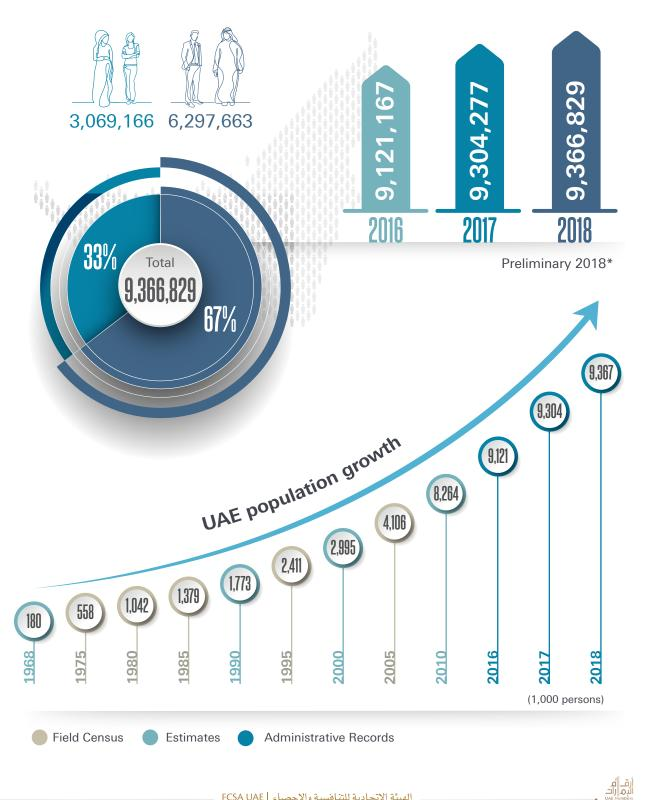
- Population
- Labour Force
- Health
- Education
- Gender Balance
- Culture







UAE population by gender, 2018



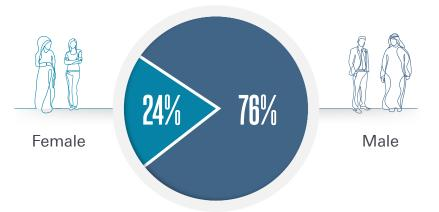


2.19%

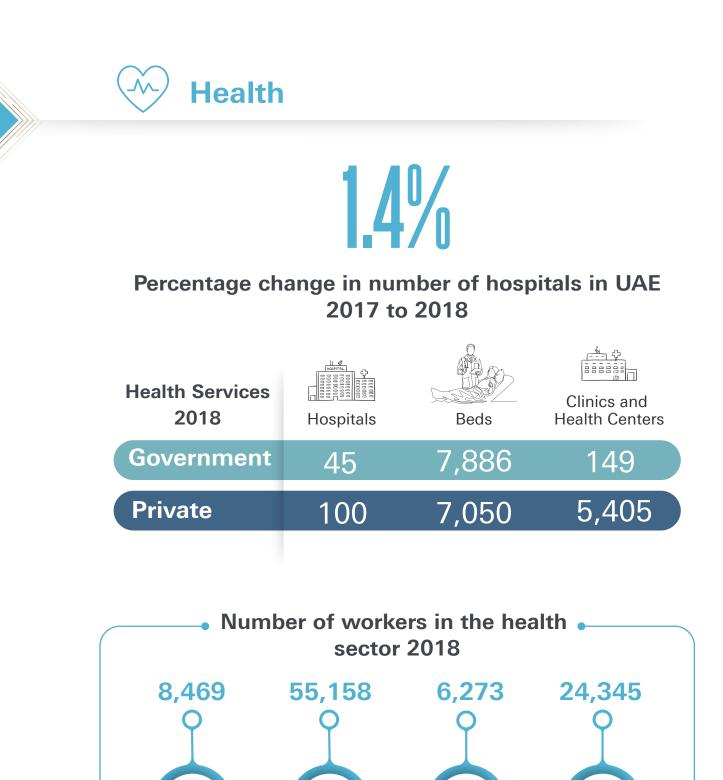
UAE unemployment rate, 2019 is lower than the global unemployment rate




Gender percentage of the total workforce in the UAE

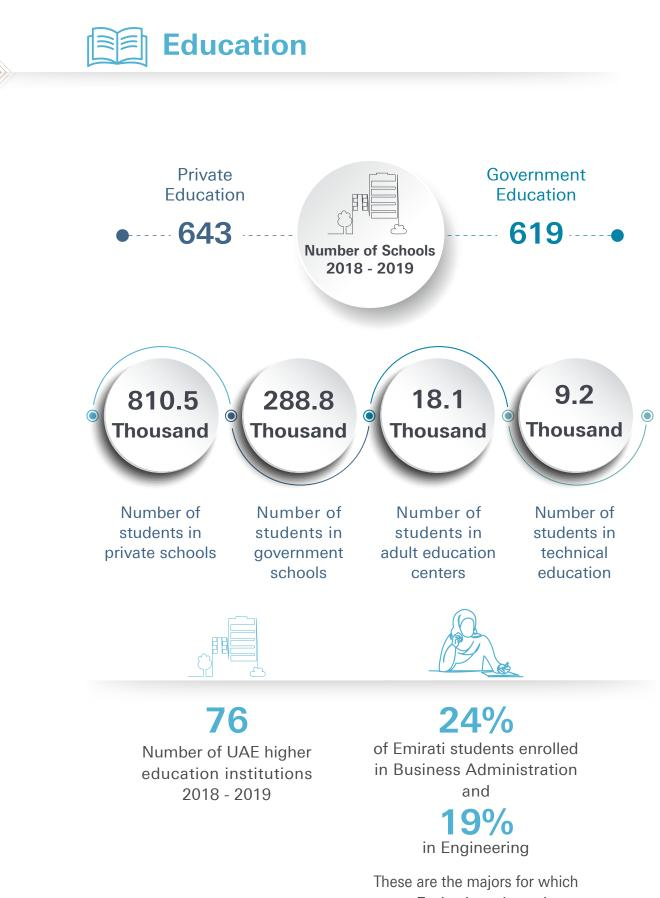












These are the majors for which most Emirati students have enrolled in during the academic year 2018 - 2019



The number of new and continuing students in higher education institutions by subject specializations by nationality 2018 - 2019

Non-Emirati			Emirati	
Specialization	Total	Total	Specialization	
Business Management	12,880	19,425	Business Management	
Engineering	11,122	15,506	Engineering	
Environmental Health Sciences	9,378	7,955	Information Technology	
Humanities Sciences	3,105	7,005	Humanities Sciences	
Information Technology	2,908	5,409	Communications and Public Relations	

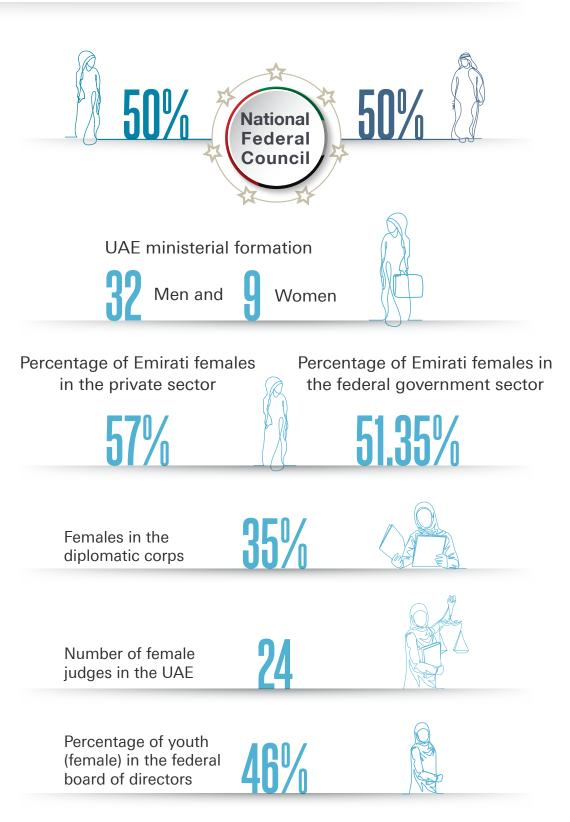
The number of new and continuing students in space-related major 2018 - 2019

Non-Emirati					Emirati			
Specialization	Male	Female		Total	Female	Male	Specialization	
Bachelor	134	15		340	131	60	Bachelor	
Master	27	67		234	95	45	Master	



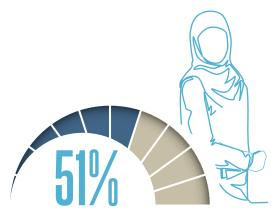








Women in the government sector, 2019



Percentage of Emirati women working in the government sector





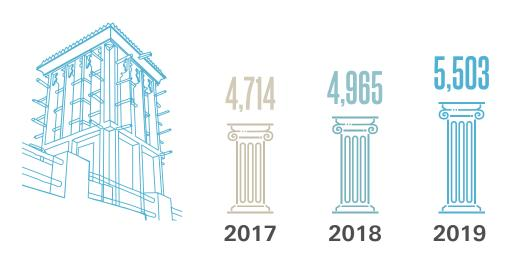


UAE Antiquities and Museums, 2019



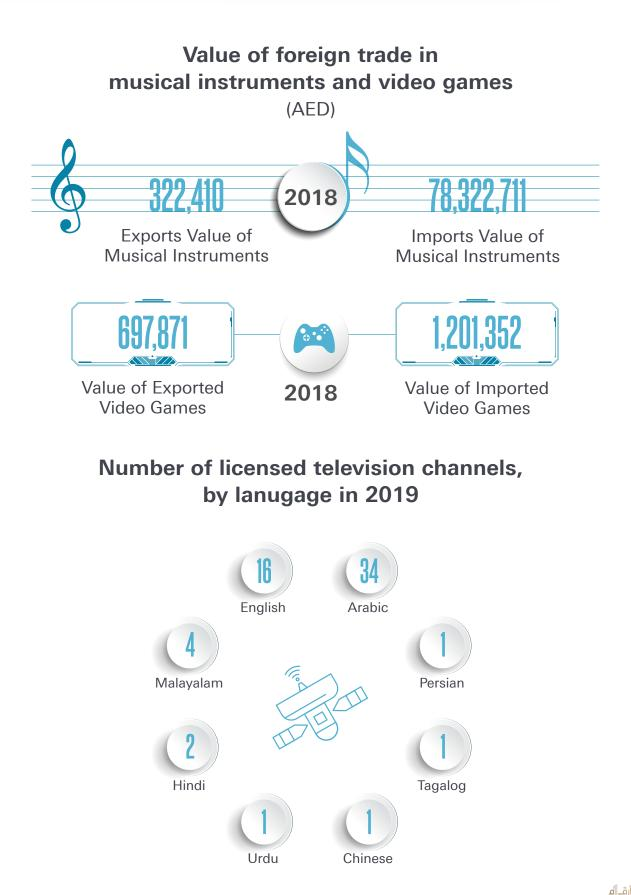
15,182

Number of Artifacts and Antiques



24











Low HIV Prevalence (% pop)*



The Legatum Prosperity Index 2019

Prevalence of Undernourishment



The Legatum Prosperity Index 2019

Existence of National Screening Programs



Travel and Tourism Competitiveness Report 2019

Low Malaria Incidence per 100,000 pop*



The Legatum Prosperity Index 2019

Low Health Problems



Prosperity Index 2019

Prevalence of Stunting in Children Under-5



The Legatum Prosperity Index 2019

Universal Healthcare Coverage Index



Yearbook 2019

Pollution Problems



E Ed





Tertiary Level Inbound Mobility



Global Talent Competitiveness Index 2019

International Students



The Legatum Prosperity Index 2019

Primary Completion Rate



The World Competitiveness Yearbook 2019

Knowledge Transfer



Gap Report 2019

Literacy Rate



The World Competitiveness Yearbook 2019

Apprenticeship



Gap Report 2019

Enrolment in Primary Education



Competitiveness Yearbook 2019

Student Mobility Inbound





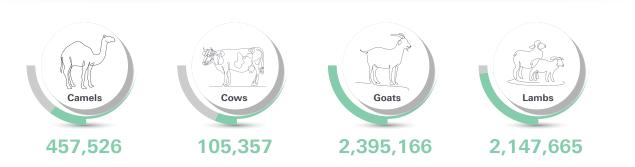
Agriculture, Environment and Energy

- Agriculture
- Environment
- Energy and Water
- Food Security

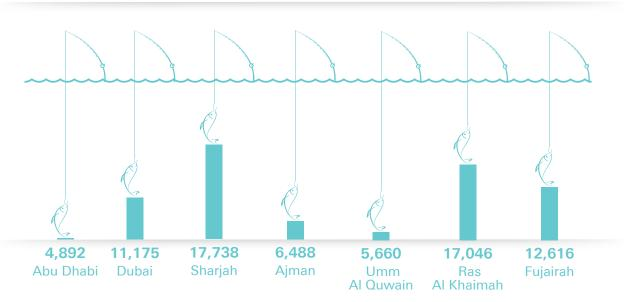
28



Livestock numbers by type, 2018

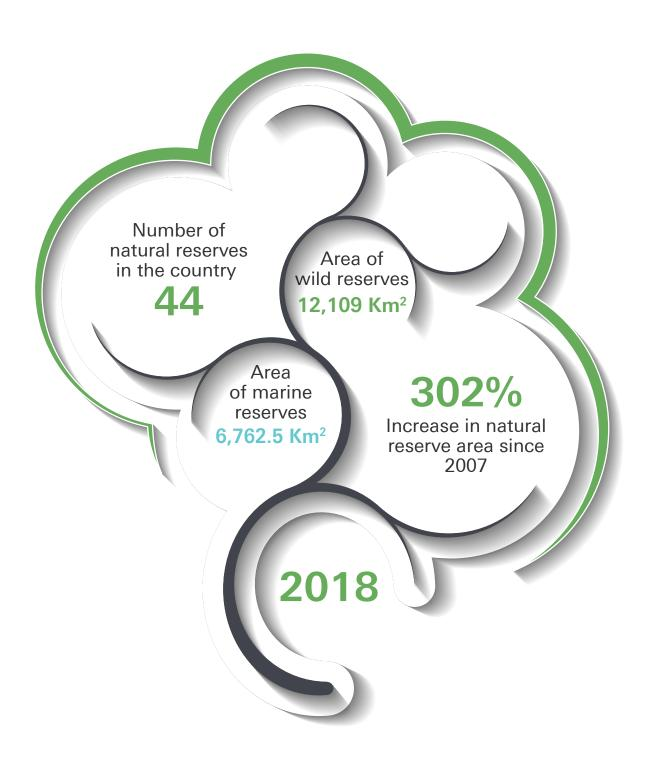


Fish caught by emirate (tonnes)










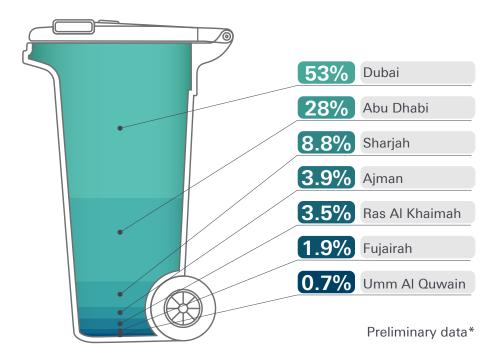
30



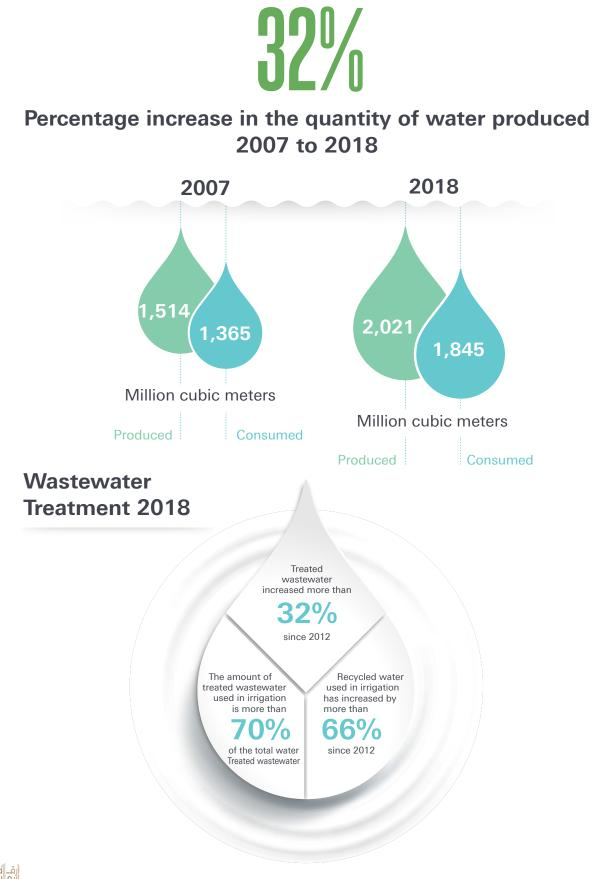
Ambient air quality 2018



Municipal solid waste distribution by Emirate 2018*

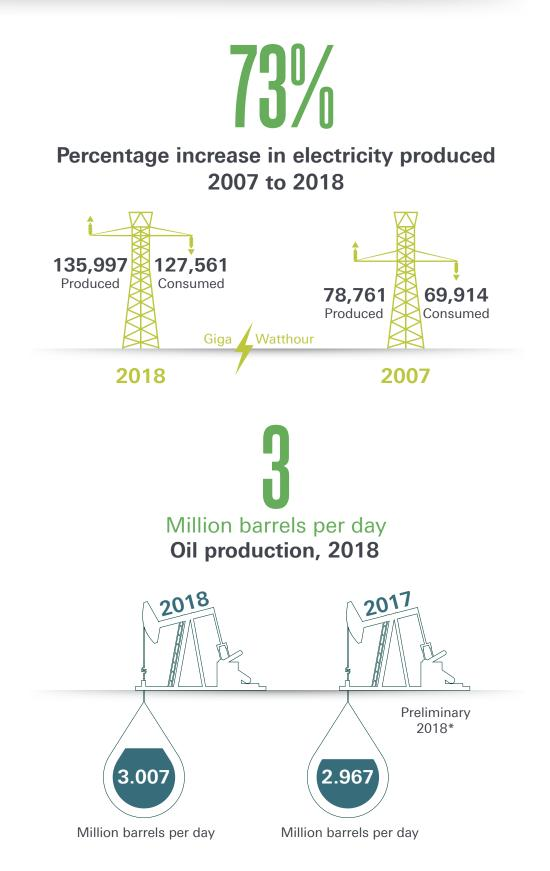






الهيئة الاتحادية للتنافسية والإحصاء FCSA UAE

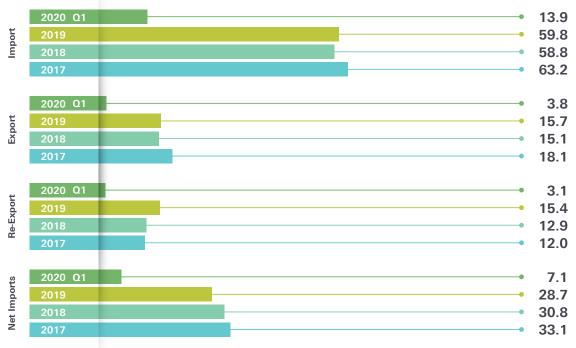






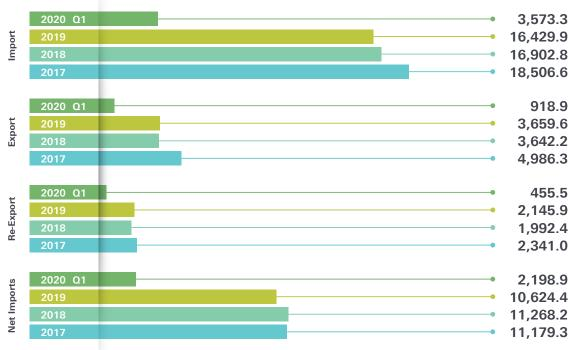


Value of Food and Beverages Trade



The value is in AED Billion

Volume of Food and Beverages Trade

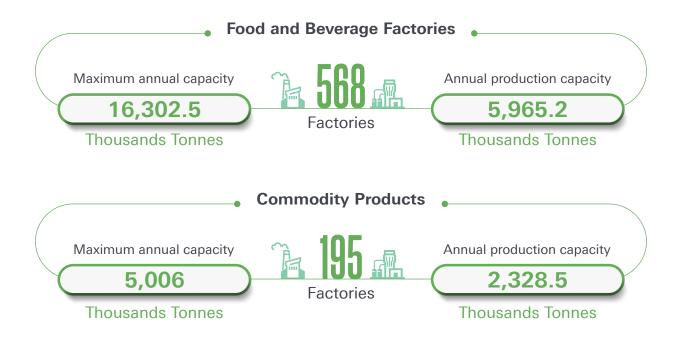


The volume is in (1,000 Tonnes)

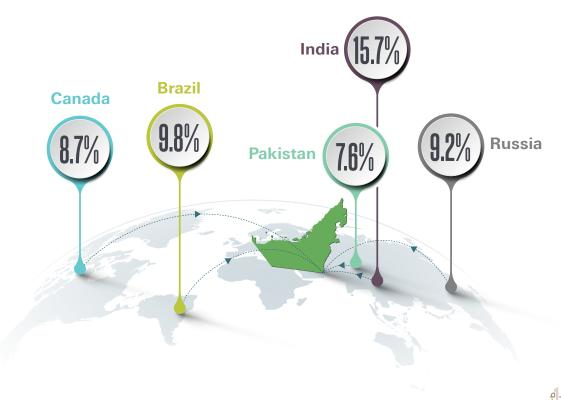
أرق ف البرم رات VAE Nomber



Food and beverage products and commodity products



Top 5 food export partners to the UAE









Environment



The Legatum Prosperity Index 2019

Satisfaction with Preservation Efforts



The World Competitiveness Yearbook 2019

Environmental Laws



Competitiveness Yearbook 2019

Sustainable Development



The World Competitiveness Yearbook 2019

Pollution Problems

Energy and Water



لهيئة الاتحادية للتنافسية والإحصاء | FCSA UAE

UAE Global Ranking





Food Security



Global Food Security Index 2019

Presence and Quality of Food Safety net Programmes



Global Food Security Index 2019

Access to Financing for Farmers



Global Food Security Index 2019

Nutritional Standards



The Legatum Prosperity Index 2019

Prevalence of Undernourishment



Index 2019

Undernourishment (% of pop.)



The World Competitiveness Yearbook 2019

Water Consumption Intensity



Index 2019

Agricultural Import Tariffs





Sustainable Development Goals



No Poverty 1 NO POVERTY



UAE

Proportion of population covered by social protection **41,875**

Zero Hunger



	UAE	Global Leaders	
Prevalence of undernourishment (% pop)	2.50%	Several 1170 /	
Prevalence of stunting in children under 5 years of age (%)	2.58%	Germany 1.30%	
Prevalence of wasting in children under 5 years of age (%)	0.70%	Australia	
Cereal yield (t/ha)	21.49	St. Vincent and the Grenadines	



Good Health and Well-being

3 GOOD HEALTH AND WELL-BEING	UAE	Global Leaders	
Maternal mortality rate (per 100,000 live births)	6	Several countries	3
Neonatal mortality rate (per 1,000 live births)	4.70	Japan	0.9
Child mortality rate, under 5 of age (per 1,000 live births)	9.1	Several countries	2.10
Incidence of tuberculosis (per 100,000 population)	0.81	Several countries	0.00
New HIV infections (per 1,000)	0.04	Several countries	0.00
Births attended by skilled health personnel (%)	99.90 %	Several countries	100%
Percentage of surviving infants who received 2 WHO-recommended vaccines (%)	97 %	Germany	99%
Subjective Wellbeing (average ladder score, 0-10)	7.04	Finland	7.86

بِم رَآت UAE Numbe

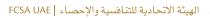
Issue 2

Ouality EducationUMEGlobal LeadersLiteracy rate of
15 - 24 year olds,
both sexes (%)95.01%
Several
countries100%

Gender Balance

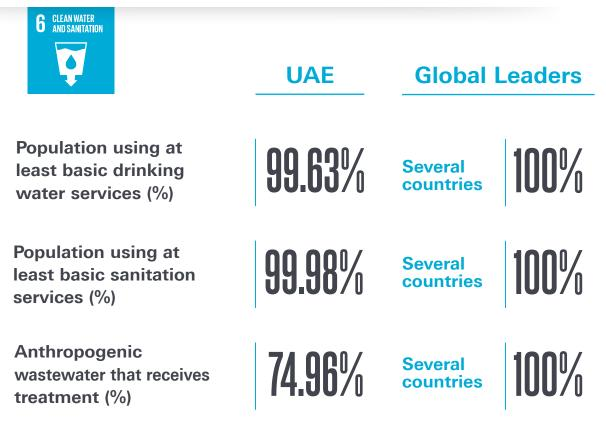
 5 Example
 UAE
 Global Leaders

 Ratio of female to male mean years of schooling of population age 25 and above
 122.68
 Lesotho
 127.27

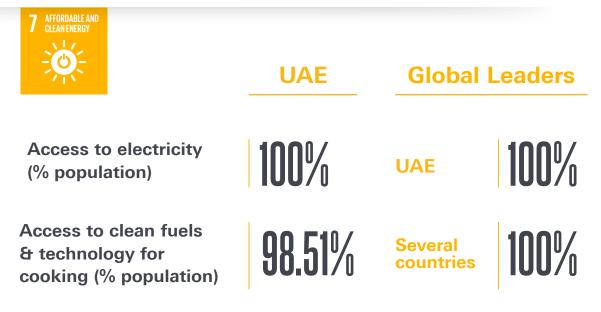


41

Clean Water and Sanitation



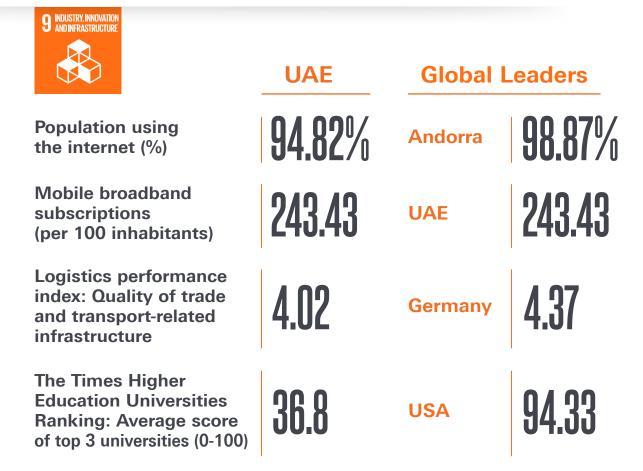
Affordable and Clean Energy



Decent Work and Economic Growth

8 DECENT WORK AND ECONOMIC GROWTH	UAE	Global Leaders	
Adjusted Growth (%)	1.35%	Ireland	7.17%
Adults (15 years +) with an account at a bank or other financial institution or with a mobile-money- service provider (%)	88.21 %	Denmark	99.91%

Industry, Innovation and Infrastructure



Sustainable Cities and Communities



Labor share of GDP, comprising wages

UAE



Sustainable Cities and Communities



Issue 2

Responsible Consumption and Production



UAE

National recycling rate of Solid Municipal Waste

28%

Climate Action



People affected by climate-related disasters (per 100,000 population)



UAE

Global Leaders

Several countries



Life Below Water

14 LIFE BELOW WATER	UAE	Global I	eaders
Ocean Health Index Goal - Clean Waters (0-100)	72.27	Chile	93.97
Fish caught by trawling (%)	5.60	Maldives	0.00



45

Life on Land



16 PEACE, JUSTICE AND STRONG UAE

Percentage of terrestrial protected areas in the UAE

17.05%

Peace, Justice and Strong Institutions

	UAE	Global Leaders	
Homicides (per 100,000 population)	0.89	Several countries	0.00
Proportion of the population who feel safe walking alone at night in the city or area where they live in (%)	89.97	Singapore	94.24
Property Rights	5.86	Switzerland	6.55
Birth registrations with civil authority, children under 5 years of age (%)	100%	UAE	100%
Corruption Perception Index (0-100)	70.00	Denmark	88.00
Transfers of major conventional weapons (exports)	0.68	Several countries	0.00

Issue 2

Partnerships for the Goals

17 PARTINERSHIPS FOR THE GOALS	UAE	Global L	eaders
Tax Haven Score (best 0-5 worst)	0.00	UAE	0.00
International concessional public finance, including official development assistance (% GNI)	1.03	UAE	1.03



الهيئــة الاتحاديــــة للتنافسية والإحصاء FEDERAL COMPETITIVENESS AND STATISTICS AUTHORITY

For more information,

@FCSAUAE | @UAESDGS

The facts and figures mentioned in this report were collected from official sources in UAE and Internationally. They are updated to the date of publication.

(May 2020)